

# E-Plex® 5000 Specifications



#### **Features**

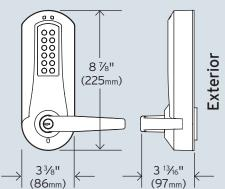
reatures	
Access Control:	Electronic pushbutton lock-eliminates problems and costs associated with issuing, controlling and collecting
	keys, and cards
Number of Codes:	100 access codes per door (upgrade to 300 via software); over 100 million possible code combinations
Audit Trail:	The most recent 9,000 lock events are recorded in memory including use of the mechanical key override. Software is required to view audit events.
Programming:	Locks are programmed via keypad or with <i>optional</i> Microsoft Excel™ based software-simplifies manage- ment of doors and users as facility's number of users and access points grow
Handing:	Non-handed, preassembled for left hand door installations—easily changed in the field
Key Override:	Key-in-lever cylinders, small format interchangeable cores, large format removable cores
Lock Function Customization:	Locks are easily customized on site via keypad to work as various BHMA lock functions eliminating the require- ment to stock multiple locks to meet different applica- tions. Built-in options include: entry, storeroom, privacy, and residence lock, (thumbturn required for privacy and residence functions)
Three Operation Modes:	PIN access     Lockout
1110405.	2001.041

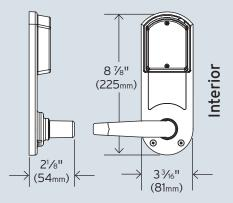
(from 1 to 24)

Passage-can be toggled on/off or can be preprogrammed to relock after a certain number of hours

# E-Plex 5000 Cylindrical

# **Dimensions**





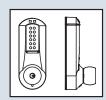
# **Optional Features**





• PC Software

• Remote Unlock



Knob



# Features (Continued)

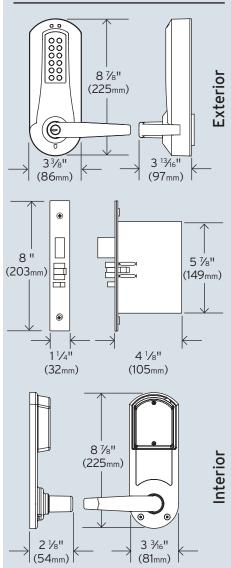
Authority Levels:	Five different levels allow you to control who has
	access to specific lock functions, includes:
	Master Level-performs all set-up and
	programming functions
	Manager Level-administers common
	programming functions
	Access User Level-entry granted with valid PIN
	Service Level-codes for single event or single day
	access, programmable in advance
	Maintenance Level-no access is granted, but informa-
	tion can be uploaded/downloaded to/from the lock
User Parameters:	Code length-Adjustable to accept 4 to 8 digits
	Anti-tamper lockout-Adjustable from 3 to 9 invalid
	attempts with an adjustable period of 0 to 90 seconds
	Relock time-Adjustable from 2 to 20 seconds
<b>Battery Operation:</b>	Batteries located in interior housing cover; offers quick
	and easy battery replacements (Four AA Alkaline
	batteries provide up to 180,000 cycles); lock data is
	maintained if batteries fail
Ease of Installation:	$LectroBolt^TM$ (patent pending) eliminates wiring to or
	through the door-no risk of pinched wires

#### **Mechanical Features**

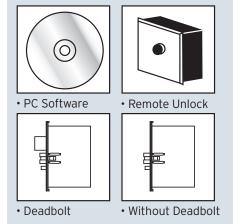
Construction:	Extra heavy-duty cylindrical lockset, solid cast housings,
Construction.	
	solid cast levers, cylindrical drive wear tested for exten-
	sive use in indoor and outdoor applications
Numeric Keypad:	Vandal resistant, solid metal pushbuttons
Door Handing:	E-Plex 5000 Cylindrical and E-Plex Mortise-
	Non-handed, preassembled for left-hand door
	installations-easily changed in the field
	E-Plex 5000 Exit Trim-Non-handed
Backsets:	<b>E-Plex 5000 Cylindrical-</b> 2 ¾" (70 mm), 2 ¾" (60 mm)
	<b>E-Plex 5000 Mortise-</b> 2 ¾" (70 mm)
	E-Plex 5000 Exit Trim-Varies by exit device type
Latch:	<b>E-Plex 5000 Cylindrical-</b> ½" (13 mm) latch, ¾" (19 mm)
	latch (optional) with 3 hour UL/ULC fire rating
	<b>E-Plex 5000 Mortise-</b> 3/4" (19 mm) latch, 1" (25 mm)
	deadbolt (optional)
Minimum Stile	5" (127 mm)
Recommended:	
Weight:	E-Plex 5000 Cylindrical-8 lbs. (3.63 kg)
	<b>E-Plex 5000 Mortise-</b> 8 lbs. (3.63 kg)
	<b>E-Plex 5000 Exit Trim-</b> 10 lbs. (4.54 kg)

## E-Plex 5000 Mortise

# **Dimensions**



# **Optional Features**



#### **Key Override**

Universal Key-In-Includes Kaba 1599 6-pin cylinder (prepped to Kaba 90 Lever Cylinders: or Schlage C keyway, keyed different) and tailpieces for compatibility with: Abloy 5277 Kaba Gemini 4730 Abloy 5477 Kaba Gemini 4730 Arrow C100 Marks ASSA 65611 Medeco 20W200H1 ASSA65691 Sargent 10 Line Corbin Russwin 2000-03 Schlage 23-001 Kaba 1539 Schlage Primus 20-760 Kaba1599 Australian: Kaba expert 107K5, Boyd KC286 European: Quattro S/Expert, AP2 (5 and 6-pin) Interchangeable Small format Best and equivalents (6 or 7-pin length) Cores: Removable Cores: Large format ASSA, Medeco, Yale (5 or 6-pin), Corbin Russwin, Schlage, and Sargent

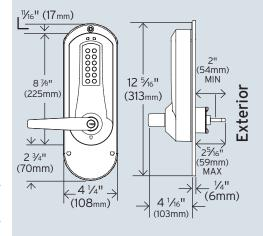
Model Only:

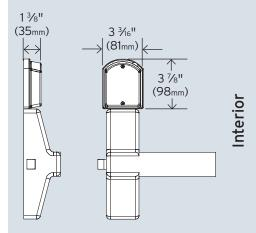
Installation	
Ease of Installation:	LectroBolt™ (patent pending) eliminates wiring to or
	through the door-no risk of pinched wires
Door Preparation:	E-Plex 5000 Cylindrical and E-Plex 5000 Exit Trim-
	ASA 161 (Easily installs on door preparation with two
	additional through bore holes (wood or metal doors)
	E-Plex 5000 Mortise-ASA 86 door preparation with
	two additional through bore holes
Door Thickness:	<b>E-Plex 5000 Cylindrical-</b> 1 %" (35 mm) to 2 1/4"
	(57 mm) Preassembled to accommodate doors 1 5/8"
	(41 mm) to 2" (50 mm)
	<b>E-Plex 5000 Mortise-</b> 1 <sup>3</sup> / <sub>4</sub> " (44 mm) to 2 <sup>1</sup> / <sub>4</sub> " (57 mm)
	Preassembled to accommodate doors 1 1 1/8" (41 mm) to
	2" (50 mm)
	<b>E-Plex 5000 Exit Trim-</b> 1 <sup>3</sup> / <sub>4</sub> " (44 mm) to 2 <sup>1</sup> / <sub>4</sub> " (57 mm)
	Preassembled to accommodate doors 1 3/4" (44 mm) to
	2 ½" (54 mm)
Items Supplied	E-Plex 5000 Cylindrical and E-Plex 5000 Mortise-
With Include:	Lock assembly, installation manual, template, quick
	reference guide, operations manual, and
	required hardware
	E-Plex 5000 Exit Trim-Lock assembly, installation
	manual, template, quick reference guide, operations
	manual, and required hardware.
A 1 111	Exit Device and mounting hardware not included
Additional Items:	E-Plex 5000 Cylindrical and E-Plex 5000 Mortise-
Supplied with Key-	Universal Kaba 1599 6-pin cylinder with tailpiece, four
in-Lever Cylinder	additional tailpieces, and two nickel silver keys

E-Plex 5000 Exit Trim-Universal Kaba 1599 6-pin cylinder with tailpiece, four additional tailpieces, nickel

silver keys, and spare cylinder retainer

# E-Plex 5000 Exit Trim **Dimensions**





# **Optional Features**





PC Software

Remote Unlock

## **Certification and Testing**

Accessibility Standard:	Americans with Disabilities Act (ADA)
Durability:	E-Plex 5000 Cylindrical-ANSI/BHMA A156.25, Grade 1 Certification
	E-Plex 5000 Mortise-ANSI/BHMA A156.13, Grade 1 Certification
	E-Plex 5000 Exit Trim-ANSI/BHMA A156.3, Grade 1 Certification
Fire Rating:	Three-hour UL/ULC fire door rating for "A" labeled doors
Environmental:	Indoor/Outdoor Approved
	Front Housing: -31° F (-35° C) to + 151° F (66° C)
	Rear Housing: -31° F (-35° C) to +130° F (55° C)

#### Warranty

Warrantv:	Three-vear warranty from date of installation; built-in warranty counter in lock memory
Wallalltv.	Three-year warranty from date of installation, built-in warranty counter in lock memory

#### **Available Finishes**

Standard Finishes:	Satin Chrome 26D (626) housings & levers
	Black (676) housings with Satin Chrome (626) levers and accents
Optional Finishes:	Bright Brass 03 (605) housings and levers
	Satin Brass 04 (606) housings and levers
	Bright Chrome 026 (625) housings and levers
	Dark Bronze (744-Simulates 10B/613) housings and levers with Satin Brass (606) pushbuttons













Satin Chrome

Black

Bright Brass

Satin Brass

Bright Chrome

Dark Bronze

**Disclaimer:** While reasonable efforts were made to ensure the accuracy of this document at the time of printing, Kaba assumes no liability for any errors or omissions. This information is subject to be revised without notice, and changes may be incorporated in future releases.



